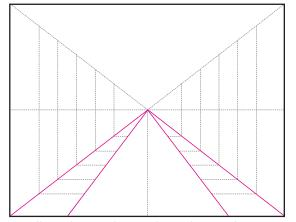
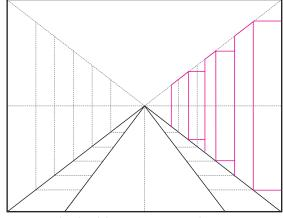


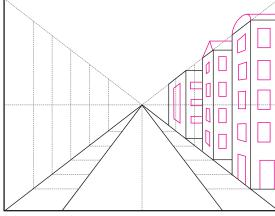
## One Point Perspective



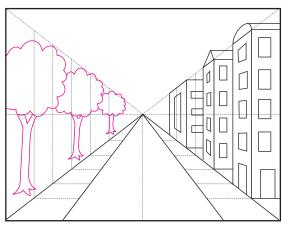
1. Follow the guides to draw the road.



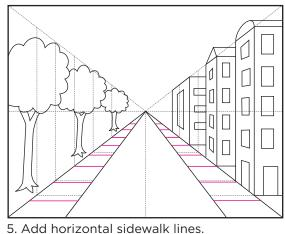
2. Start the buildings on one side.

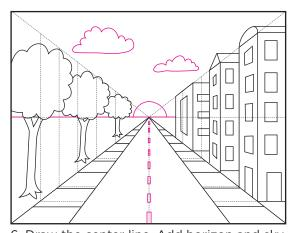


3. Add windows and doors to the buildings.

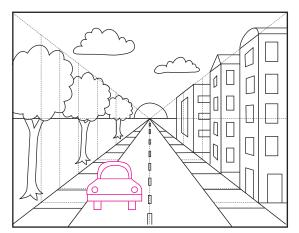


4. Draw a set of trees that get smaller.







6. Draw the center line. Add horizon and sky.



7. Draw a car somewhere on the road.



8. Trace and color with markers.



9. Add another layer of marker for shadows.

